

# PRODUCT SELECTION GUIDE HVAC Insulation

## TABLE OF CONTENTS

#### DUCT LINER INSULATION

Linacoustic <sup>®</sup> RC	3	
Linacoustic <sup>®</sup> RC-HP	3	
Linacoustic <sup>®</sup> R-300	3	
Spiracoustic Plus <sup>®</sup>	4	
Spiral SG <sup>®</sup>	4	
LinaTex®	4	
DUCT BOARD INSULATION		
Superduct <sup>®</sup> RC	5	
Mat-faced Micro-Aire®	5	
Micro-Aire <sup>®</sup> LP	5	
Diffuser Board	6	
EXTERNAL DUCT INSULATION		
Microlite <sup>®</sup> FSK Duct Wrap	6	
Microlite <sup>®</sup> Black PSK and White PSK Duct Wrap	6	
Microlite <sup>®</sup> Standard Duct Wrap	7	
800 Series Spin-Glas®	7	
ACCESSORIES		
Microlite <sup>®</sup> White & Black PSK Seaming Tape	7	
SuperSeal <sup>®</sup> & SuperSeal <sup>®</sup> HV	8	
Duct Knife	8	



#### **DUCT LINER INSULATION**

#### Linacoustic<sup>®</sup> RC

Fiberglass Duct Liner with Reinforced Coating



Linacoustic<sup>®</sup> RC insulation is a flexible, fiberglass duct liner. The airstream surface is protected with JM's exclusive reinforced coating system, a glass mat surface coated with Permacote<sup>®</sup> antimicrobial coating.

Operating Temperature Limit: 250°F (121°C) Maximum Air Velocity: 6,000 fpm (30.5 m/sec)

#### THERMAL PERFORMANCE\* R-Value @ 75°F (24°C) Mean Temp.

in	mm	(hr∙ft2∙°F)/Btu	m2•°C/W
1/2	13	2.2	0.39
1	25	4.2	0.74
11⁄2	38	6.3	1.11
2	51	8.0	1.41
3	76.2	12.0	2.11


#### SOUND-ABSORPTION COEFFICIENTS\* Type A Mounting, Frequency (Hz)

in	mm	125	250	500	1000	2000	4000	NRC
1/2	13	0.07	0.20	0.44	0.66	0.84	0.93	0.55
1	25	0.08	0.31	0.64	0.84	0.97	1.03	0.70
1½	38	0.10	0.47	0.85	1.01	1.02	0.99	0.85
2	51	0.25	0.66	1.00	1.05	1.02	1.01	0.95
3	76.2	0.47	0.96	1.17	1.10	1.02	1.05	1.05

\*This information refers to material performance and manufacturing capabilities only. For a complete list of standard stocked items, contact your JM sales representative for a Product Purchase Guide.

#### Linacoustic<sup>®</sup> RC-HP

High-Density Fiberglass Duct Liner with Reinforced Coating and Superior Acoustical Performance



Linacoustic<sup>®</sup> RC-HP insulation is a flexible, fiberglass duct liner with higher density and enhanced acoustical control when compared to standard duct liners. The airstream surface is protected with JM's exclusive reinforced coating system, a glass mat surface coated with Permacote antimicrobial coating.

Operating Temperature Limit: 250°F (121°C) Maximum Air Velocity: 6,000 fpm (30.5 m/sec)

#### THERMAL PERFORMANCE\*

n-value @ /o r (24 C) ivieali tellip.								
in	mm	(hr∙ft2•°F) /Btu	m2•°C/W					
1	25	4.3	0.76					

#### SOUND-ABSORPTION COEFFICIENTS\*

Тур	Type A Mounting, Frequency (Hz)									
in	mm	125	250	500	1000	2000	4000	NRC		
1	25	0.04	0.24	0.69	0.96	1.05	1.01	0.75		

\*This information refers to material performance and manufacturing capabilities only. For a complete list of standard stocked items, contact your JM sales representative for a Product Purchase Guide.

#### SPECIFICATION COMPLIANCE

ASTM C1071, Type I, Flexible ASTM G21 and G22 SMACNA Application Standards for Duct Liners

NAIMA Fibrous Glass Duct Liner Installation

ASTM E84, FHC 25/50

NFPA 90A and 90B

ICC Compliant

Conforms to ASHRAE 62 Canada: CGSB 51-GP-11M

CAN/ULC S102

#### **Recycled Content:**

Refer to JM.com Greenguard Certified

#### SPECIFICATION COMPLIANCE

ASTM C1071, Type I

Conforms to ASHRAE 62 MEA #353-93-M

SMACNA Application Standards for Duct Liners

NAIMA Fibrous Glass Duct Liner Installation Standard

ASTM D5116-State of Washington

Canada: CGSB 51-GP-11M and CAN/ULC S102


ASTM E84, FHC 25/50 NFPA 90A and 90B

#### **Recycled Content:**

Refer to JM.com Greenguard Certified

#### Linacoustic<sup>®</sup> R-300

Rigid Fiberglass Plenum Liner Board with Reinforced Coating



Linacoustic<sup>®</sup> R-300 is a rigid fiberglass board designed to line ducts in plenum spaces. The insulation has a glass mat airstream surface treated with the antimicrobial Permacote coating.

Operating Temperature Limit: 250°F (121°C) Maximum Air Velocity: 6,000 fpm (30.5 m/sec)

#### THERMAL PERFORMANCE\* R-Value @ 75°F (24°C) Mean Temp.

in	mm	(hr∙ft2∙°F)/Btu	m2•°C/W	
1	25	4.3	0.76	
11/2	38	6.3	1.11	
2	51	8.7	1.53	
3	76.2	13.0	2.34	
4	101.6	17.4	3.13	

#### SOUND-ABSORPTION COEFFICIENTS\* Type A Mounting. Frequency (Hz)

· · / r	• • • • • • •				-/			
in	mm	125	250	500	1000	2000	4000	NRC
1	25	0.04	0.26	0.69	1.00	1.07	1.02	0.75
1½	38	0.14	0.52	1.01	1.07	1.03	0.97	0.90
2	51	0.26	0.73	1.10	1.10	1.04	1.03	1.00
3	76.2	0.56	1.18	1.24	1.12	1.04	1.03	1.15
4	101.6	0.81	1.30	1.26	1.12	1.04	1.05	1.20

\*This information refers to material performance and manufacturing capabilities only. For a complete list of standard stocked items, contact your JM sales representative for a Product Purchase Guide.

3

SPECIFICATION COMPLIANCE ASTM C1071, Type II ASTM G21 and G22

SMACNA Application Standards for Duct Liners NAIMA Fibrous Glass Duct Liner Installation ASTM E84, FHC 25/50 NFPA 90A and 90B

Conforms to ASHRAE 62 MEA # 353-93-M


Canada: CGSB 51.10 and CAN/ULC S102

#### **Recycled Content:**

Refer to JM.com Greenguard Certified

## **Spiracoustic Plus® System** Fiberglass Liner with Reinforced Coating for

Spiral Metal Ducts



Spiracoustic Plus® is a fiberglass insulation designed to line spiral ducts. It has factory-made, evenly spaced kerfs to allow the material to easily conform to the inside diameter of spiral air ducts. The airstream surface and transverse edges are protected with JM's factory-applied Permacote coating. Spiracoustic Plus can save time and reduce weight when compared to some double-wall systems.

Operating Temperature Limit: 250°F (121°C) Maximum Air Velocity: 6,000 fpm (30.5 m/sec)

#### **Spiral SG®**

Fiberglass Double-Wall Insulation



Spiral SG® is a fiberglass insulation designed for double-wall applications. The insulation comes in a variety of thicknesses to help optimize thermal and acoustical performance. It is made from rotaryprocess glass fibers bonded with a thermosetting resin, improving tensile strength and flexibility, and making it resistant to damage during installation.

Operating Temperature Limit: 350°F (177°C)

#### **THERMAL PERFORMANCE\*** R-Value @ 75°F (24°C) Mean Temp.

in	mm	(hr∙ft2•°F)/Btu	m2•°C/W
1	25	4.3	0.76
11/2	38	6.4	1.13
2	51	8.4	1.48

#### SOUND-ABSORPTION COEFFICIENTS\* Type A Mounting, Frequency (Hz)

in	mm	125	250	500	1000	2000	4000	NRC
1	25	0.05	0.21	0.71	1.01	1.07	1.09	0.75
11⁄2	38	0.10	0.39	1.02	1.08	1.04	1.00	0.85
2	51	0.17	0.63	1.10	1.05	1.09	1.06	0.95

\*This information refers to material performance and manufacturing capabilities only. For a complete list of standard stocked items, contact your JM sales representative for a Product Purchase Guide

#### SPECIFICATION **COMPLIANCE**

ASTM C1071 Air Erosion Test / UL 181 ASTM G21 and G22 ASTM E84, FHC 25/50 NFPA 90A and 90B Conforms to ASHRAE 62 **ULC S102** 

#### **Recycled Content:**

Refer to JM.com Greenguard Certified

#### **THERMAL PERFORMANCE\***

K-Value @ 75°F (24°C) Mean Temp.									
PCF	KG/M <sup>3</sup>	Btu•in/(hr•ft2•°F)	W/M∙°C						
0.75	12	0.30	0.043						
0.85	14	0.27	0.039						
1.04	17	0.26	0.037						
1.20	19	0.25	0.036						
1.56	25	0.24	0.035						
	PCF 0.75 0.85 1.04 1.20	PCF         KG/M³           0.75         12           0.85         14           1.04         17           1.20         19	PCF         KG/M³         Btu•in/(hr•ft2•°F)           0.75         12         0.30           0.85         14         0.27           1.04         17         0.26           1.20         19         0.25						

#### SOUND-ABSORPTION COEFFICIENTS\* Type A Mounting Frequency (Hz)

Type A mounting, requerey (nz)										
	Туре	in	mm	125	250	500	1000	2000	4000	NRC
	85	1	25	0.11	0.31	0.60	0.80	0.90	0.93	0.65
	85	2	51	0.16	0.60	0.92	0.98	0.97	1.01	0.85
	100	1	25	0.09	0.30	0.60	0.77	0.89	0.93	0.65
	100	2	51	0.18	0.64	0.99	1.02	1.01	1.04	0.90
	150	1	25	0.10	0.28	0.62	0.84	0.95	0.97	0.65
	150	2	51	0.22	0.71	1.03	1.08	1.05	1.02	0.95

\*This information refers to material performance and manufacturing capabilities only. For a complete list of standard stocked items, contact your JM sales representative for a Product Purchase Guide.

#### **SPECIFICATION** COMPLIANCE

ASTM E84, FHC 25/50 NFPA 90A and 90B CAN/ULC S102 UL 723

#### **Recycled Content:**

Refer to JM.com Greenguard Certified

#### LinaTex<sup>®</sup>

Textile Fiber Duct Liner



LinaTex® is a textile fiber duct liner specifically designed for lining sheet metal ducts in HVAC systems. The airstream surface is protected with a high-density glass mat that can withstand exposure to air velocities up to 5,000 fpm (25.4 m/sec).

Operating Temperature Limit: 250°F (121°C) Maximum Air Velocity: 5,000 fpm (25.4 m/sec)

#### **THERMAL PERFORMANCE\*** R-Value @ 75°F (24°C) Mean Temp

Туре	in	mm	(hr∙ft2•°F)/Btu	m2•°C/W					
300	1/2	13	2.6	0.45					
300	1	25	4.2	0.74					
200	1/2	13	2.4	0.42					
150	1	25	3.7	0.65					
150	11/2	38	5.5	0.97					

#### SOUND-ABSORPTION COEFFICIENTS\*

#### Type A Mounting, Frequency (Hz)

Туре	in	mm	125	250	500	1000	2000	4000	NRC	
300	1/2	13	0.03	0.14	0.30	0.55	0.72	0.84	0.45	
300	1	25	0.08	0.27	0.62	0.86	0.92	0.91	0.65	
200	1/2	13	0.06	0.13	0.28	0.52	0.71	0.74	0.40	
150	1	25	0.09	0.24	0.50	0.70	0.86	0.87	0.60	
150	1½	38	0.18	0.37	0.68	0.90	1.02	0.93	0.75	

\*This information refers to material performance and manufacturing capabilities only. For a complete list of standard stocked items, contact your JM sales representative for a Product Purchase Guide.

#### **SPECIFICATION COMPLIANCE**

ASTM C1071, Type I, Flexible
ASTM G21 and G22
ASTM D5116-State of Washington
SMACNA Application Standards for Duct Liners
NAIMA Fibrous Glass Duct Liner Installation
ASTM E84, FHC 25/50
NFPA 90A and 90B
Conforms to ASHRAE 62
Canada: CGSB 51-GP-11M and CAN/ULC S102


#### **Recycled Content:**

Refer to JM.com

#### **DUCT BOARD INSULATION**

## SuperDuct<sup>®</sup> RC System Fiberglass Duct Board with a Coated Glassmat

Airstream Surface




SuperDuct® RC is an FSK-faced fiberglass duct board insulation designed to be fabricated into rectangular ducts. Each board comes with a male or female shiplap to help make the fabrication process more efficient and accurate. The insulation itself has a glass mat airstream surface that is coated with the antimicrobial Permacote coating to improve durability and offer resistance to microbial growth.

Operating Temperature Limit: 250°F (121°C) Maximum Air Velocity: 6,000 fpm (30.5 m/sec)

#### Mat-Faced Micro-Aire®

Fiberalass Duct Board with a Glassmat Airstream Surface



Mat-Faced Micro-Aire® is an FSK-faced fiberglass duct board insulation designed to be fabricated into rectangular ducts. The insulation features a glass mat airstream surface and male and female shiplaps to improve durability and efficiency during the fabrication process.

Operating Temperature Limit: 250°F (121°C) Maximum Air Velocity: 5,000 fpm (25.4 m/sec)

#### **THERMAL PERFORMANCE\***

R-Value @ 75°F (24°C) Mean Temp.

in	mm	Туре	(hr∙ft2•°F)/Btu	m2•°C/W
1	25	475	4.3	0.76
11/2	38	800	6.5	1.15
2	51	800	8.7	1.53

#### **SOUND-ABSORPTION COEFFICIENTS\*** Type A Mounting, Frequency (Hz)

1000 2000 4000 NRC
0.96 1.03 0.99 0.75
1.07 1.06 1.00 0.90
1.07 1.03 1.01 1.00

\*This information refers to material performance and manufacturing capabilities only. For a complete list of standard stocked items, contact your JM sales representative for a Product Purchase Guide.

#### **SPECIFICATION COMPLIANCE**

UL 181, Class 1 Rigid Air Duct Listed Conforms to ASHRAE 62 ASTM G21 and G22 Canada: CGSB 51.10 CAN/ULC-S110M MEA# 237-86-M ASTM E84, FHC 25/50 NFPA 90A and 90B

#### **Recycled Content:**

Refer to JM.com Greenguard Certified

#### THERMAL PERFORMANCE\*

K-Valu	e @ /5°F (24	C) Mean Ten	np.
in	mm	Туре	(hr•ft2•°F)/Btu
4	05	475	4.0

		Type	(III * I Z * I // D tu	1112 0/ 11
1	25	475	4.3	0.76
11/2	38	800	6.5	1.15
2	51	800	8.7	1.53

#### SOUND-ABSORPTION COEFFICIENTS\* Type A Mounting, Frequency (Hz)

.,,,,,,,,,,,,,,,,,,,,,,,,,,,,,,,,,,,,,,				4	,				
Туре	in	mm	125	250	500	1000	2000	4000	NRC
475	1	25	0.07	0.25	0.63	0.90	0.97	1.00	0.70
800	1½	38	0.10	0.42	0.91	1.04	1.04	1.04	0.85
800	2	51	0.17	0.63	1.10	1.05	1.04	1.06	0.95

\*This information refers to material performance and manufacturing capabilities only. For a complete list of standard stocked items, contact your JM sales representative for a Product Purchase Guide.

#### **SPECIFICATION COMPLIANCE**

m2e°C/M


UL 181, Class 1 Rigid Air Duct Listed ASTM G21 and G22 Conforms to ASHRAE 62 ICC Compliant MEA# 237-86-M ASTM E84, FHC 25/50 NFPA 90A and 90B

#### **Recycled Content:**

Refer to JM.com

#### Micro-Aire<sup>®</sup> LP

Fiberglass Duct System for Manufactured and Modular Housing



Micro-Aire® LP (Low Pressure) is an FSK-faced fiberglass duct board, designed to be fabricated into ducts for modular housing. Micro-Aire LP offers improved thermal and acoustical control for systems that operate within relatively low air velocities (2,000 fpm).

Operating Temperature Limit: 250°F (121°C) Maximum Air Velocity: 2000 fpm (10.2 m/sec.)

#### **THERMAL PERFORMANCE\***

R-Value @ 75°F (24°C) Mean Temp.								
in	mm	(hr∙ft²∙°F)/Btu	m²●°C/W					
<sup>13</sup> /16	20	3.50	0.62					

#### **SOUND-ABSORPTION COEFFICIENTS\***

lype		ountir	ıg, ⊦re	quency	(HZ)				
Туре	in	mm	125	250	500	1000	2000	4000	NRC
LP	13/16	20	0.07	0.23	0.49	0.79	0.94	1.03	0.60

\*This information refers to material performance and manufacturing capabilities only. For a complete list of standard stocked items, contact your JM sales representative for a Product Purchase Guide.

#### **SPECIFICATION COMPLIANCE**


UL 181 Class 1 Rigid Air Duct Listed ICC Compliant MEA# 237-86-M Universal Building Code (UBC) International Mechanical Code (IMC) Canada: CGSB 51.10-92 and CAN/ ULC-S110M ICC Compliant ASTM E84, FHC 25/50 NFPA 90A and 90B

**Recycled Content:** 

Refer to JM.com

#### **Diffuser Board**

Fiberglass Insulation Board



Diffuser Board is a 4pcf density fiberglass board insulation designed to insulate air diffusers and register boxes. The glass mat airstream surface provides a smooth interior that offers minimal resistance to airflow.

Operating Temperature Limit: 250°F (121°C) Maximum Air Velocity: 2,000 fpm (10.2 m/sec)

#### **EXTERNAL DUCT INSULATION**

#### Microlite<sup>®</sup> FSK Duct Wrap

Formaldehyde-free™ Fiberglass Duct Wrap



Microlite<sup>®</sup> FSK is a Formaldehyde-free<sup>™</sup> fiberglass duct wrap that comes with an FSK vapor barrier facing. Microlite FSK is designed to wrap rectangular and spiral ducts, offering improved thermal control.

Operating Temperature Limit: 250°F (121°C)

#### **THERMAL PERFORMANCE\*** R-Value @ 75°F (24°C) Mean Temp.

**THERMAL PERFORMANCE\*** 

mm

38

51

56

76

112

38

51

38

51

mm

38

51

56

76

112

38

51

38

51

\*This information refers to material performance and manufacturing capabilities only. For a complete list of standard stocked items, contact your JM sales representative for a Product Purchase Guide.

R-Value @ 75°F (24°C) Mean Temp.

in

1<sup>1</sup>/2

2

2<sup>1</sup>/5

3  $4^{2}/_{5}$ 

 $1^{1}/_{2}$ 

2

1<sup>1</sup>/2

in

1<sup>1</sup>/2

2

2<sup>1</sup>/5

3

 $4^{2}/_{5}$ 

1<sup>1</sup>/2

2

1<sup>1</sup>/2

**OUT OF PACKAGE** 

INSTALLED

Туре

75

75

75

75

75

100

100

150

150

Туре

75

75

75

75

75

100

100

150

150

in	mm	(hr●ft²●°F)/Btu	m²●°C/W					
1	25	4.3	0.76					
1 <sup>3</sup> /8	34	6.0	1.04					

#### SOUND-ABSORPTION COEFFICIENTS\* Type A Mounting Frequency (Hz)

1760	ypo A mounting, moquonoy (n2)									
in	mm	125	250	500	1000	2000	4000	NRC		
1	25	0.05	0.20	0.68	0.92	0.94	1.03	0.70		
1 <sup>3</sup> /8	34	0.09	0.32	0.86	0.98	0.97	1.00	0.80		

\*This information refers to material performance and manufacturing capabilities only. For a complete list of standard stocked items, contact your JM sales representative for a Product Purchase Guide.

(hr•ft2•°F)/Btu

4.2

5.6

6.0

8.3

12.0

4.5

6.0

4.7

6.3

(hr•ft2•°F)/Btu

5.2

6.9

7.5

10.3

15.0

5.6

74

6.0

8.0

#### **SPECIFICATION COMPLIANCE**

ASTM E84, FHC 25/50 UL 723 ASTM C1071 ASTM C411

#### **Recycled Content:**

Refer to JM.com

#### **SPECIFICATION COMPLIANCE** m2•°C/W

0.74

0.99

1.08

1.46

2.16 0.79

1 06

0.83

1.11

m2•°C/W

0.92

1.22

1.33

1.81

2.66

N 99

1.30

1.06

1.41

ASTM C553

• Type II – Type 75, 100 and 150 • Type III – Type 150 **ASTM C1290** ASTM C1136, Type II • Grade I – Type 75 Faced • Grade II - Type 100 Faced • Grade III - Type 150 Faced ASTM E84, FHC 25/50 - FSK Facing NFPA 90A and 90B ASTM C1136, Type II - FSK Facing

#### MEA # 40-75-M Canada: CGSB 51-GP-11M and

CAN/ULC S102

#### **Recycled Content:**

Refer to JM.com Greenguard Gold Certified

**SPECIFICATION** 

• Type II - Type 75, 100 and 150

**COMPLIANCE** 

ASTM C553

#### **Microlite® Black PSK and** White PSK Duct Wrap

Formaldehyde-free™ Fiberglass Duct Wrap



Microlite<sup>®</sup> PSK is a Formaldehyde-free™ fiberglass duct wrap that comes with a white or a black PSK vapor-barrier facing. The facing is offered without print for aesthetic purposes and is designed to be used in exposed applications. Microlite PSK is designed to wrap rectangular and spiral ducts, offering improved thermal control and aesthetic appeal.

Operating Temperature Limit: 250°F (121°C)

Matching PSK Tape available, see accessories

#### **THERMAL PERFORMANCE\*** R-Value @ 75°F (24°C) Mean Temp.

INSTALL	ED			
Туре	in	mm	(hr∙ft2•°F)/Btu	m2•°C/W
75	1 <sup>1</sup> /2	38	4.2	0.74
75	2	51	5.6	0.99
75	2 <sup>1</sup> /5	56	6.0	1.08
75	3	76	8.3	1.46
100	1 <sup>1</sup> /2	38	4.5	0.79
100	2	51	6.0	1.06
150	1 <sup>1</sup> /2	38	4.7	0.83
150	2	51	6.3	1.11
OUT OF I	PACKAGE			
Туре	in	mm	(hr∙ft2•°F)/Btu	m2∙°C/W
75	1 <sup>1</sup> /2	38	5.2	0.92
75	2	51	6.9	1.22
75	2 <sup>1</sup> /5	56	7.5	1.33
75	3	76	10.3	1.81
100	1 <sup>1</sup> /2	38	5.6	0.99
100	2	51	7.4	1.30
150	1 <sup>1</sup> /2	38	6.0	1.06
150	2	51	8.0	1.41

<ul> <li>Type III – Type 150</li> </ul>
ASTM C1290*
*Facing provided free of print for aesthetic purposes
ASTM C1136, Type II
<ul> <li>Grade I – Type 75 Faced</li> </ul>
<ul> <li>Grade II – Type 100 Faced</li> </ul>
<ul> <li>Grade III – Type 150 Faced</li> </ul>
ASTM E84, FHC 25/50 – FSK Facing
NFPA 90A and 90B
ASTM C1136, Type II – FSK Facing
MEA # 40-75-M
Canada: CGSB 51-GP-11M and CAN/ ULC S102

#### **Recycled Content:**

Refer to JM.com Greenguard Gold Certified

\*This information refers to material performance and manufacturing capabilities only. For a complete list of standard stocked items, contact your JM sales representative for a Product Purchase Guide

## Microlite<sup>®</sup> Standard Duct Wrap Fiberglass Duct Wrap Insulation



Microlite® Standard Duct Wrap is a lightweight, highly resilient, blanket-type, thermal and acoustical insulation made from flameattenuated glass fibers bonded with a thermosetting phenolic resin.

**Operating Temperature Limit:** Unfaced: 350°F (177°C) Faced: 250°F (121°C)


#### **THERMAL PERFORMANCE\*** R-Value @ 75°F (24°C) Mean Temp.

#### Unfaced Flame-Attenuated Duct Wran

r•ft²•°F)/Btu Installed
holletallad
mistaneu
2.7
2.7
4.0
5.4
8.0
2.9
4.3
8.7
r●ft²●°F)/Btu
e Installed 3.9 5.2

\*This information refers to material performance and manufacturing capabilities only. For a complete list of standard stocked items, contact your JM sales representative for a Product Purchase Guide.

## 800 Series Spin-Glas<sup>®</sup> Fiberglass Duct and Equipment Insulation



800 Series Spin-Glas® board insulation can be used in plain or faced form to insulate heating ducts and equipment. 800 Series Spin-Glas insulation is ideal for commercial and industrial heating, air conditioning, and power and process equipment.

**Operating Temperature Limit:** Unfaced: 450°F (232°C) Faced: faced side 150°F (66°C)

#### **THERMAL PERFORMANCE\*** K-Value @ 75°F (24°C) Mean Temn

K-Value	3 @ 73 F (24	C) Wedit te	mp.	
Туре	in	mm	Btu•in/(hr•ft2•°F)	m2•°C/W
812	11⁄2—4	38-102	0.24	0.035
813	11⁄2—4	38-102	0.23	0.033
814	1–4	25-102	0.23	0.033
815	1-21/2	25–64	0.22	0.032
817	1–2	25-51	0.22	0.032

#### **SOUND-ABSORPTION COEFFICIENTS\*** Type A Mounting Frequency (Hz)

AN	nounu	iliy, rre	quenc	у (пz)				
in	mm	125	250	500	1000	2000	4000	NRC
1	25	0.07	0.24	0.63	0.87	1.00	1.02	0.70
2	51	0.24	0.68	1.10	1.13	1.10	1.07	1.00
1	25	0.08	0.27	0.69	0.95	1.05	1.02	0.75
2	51	0.19	0.88	1.15	1.14	1.10	1.07	1.05
1	25	0.06	0.29	0.75	0.99	1.04	1.02	0.75
2	51	0.24	1.00	1.11	1.08	1.06	1.05	1.05
1	25	0.03	0.32	0.80	1.04	1.05	1.05	0.80
2	51	0.27	0.91	1.11	1.09	1.09	1.09	1.05
1	25	0.10	0.35	0.85	1.04	1.05	1.03	0.80
2	51	0.38	0.93	1.10	1.07	1.07	1.07	1.05
	in 1 2 1 2 1 2 1 2 1 2	in         mm           1         25           2         51           1         25           2         51           1         25           2         51           1         25           2         51           1         25           2         51           1         25           2         51           1         25           2         51           1         25	in         mm         125           1         25         0.07           2         51         0.24           1         25         0.08           2         51         0.19           1         25         0.024           1         25         0.03           2         51         0.24           1         25         0.03           2         51         0.27           1         25         0.10	in         mm         125         250           1         25         0.07         0.24           2         51         0.24         0.68           1         25         0.08         0.27           2         51         0.19         0.88           1         25         0.06         0.29           2         51         0.24         1.00           1         25         0.03         0.32           2         51         0.27         0.91           1         25         0.10         0.35	in         mm         125         250         500           1         25         0.07         0.24         0.63           2         51         0.24         0.68         1.10           1         25         0.08         0.27         0.69           2         51         0.19         0.88         1.15           1         25         0.06         0.29         0.75           2         51         0.24         1.00         1.11           1         25         0.03         0.32         0.80           2         51         0.27         0.91         1.11           1         25         0.03         0.32         0.80           2         51         0.27         0.91         1.11           1         25         0.10         0.35         0.85	in         mm         125         250         500         1000           1         25         0.07         0.24         0.63         0.87           2         51         0.24         0.68         1.10         1.13           1         25         0.08         0.27         0.69         0.95           2         51         0.19         0.88         1.15         1.14           1         25         0.06         0.29         0.75         0.99           2         51         0.24         1.00         1.11         1.08           1         25         0.03         0.32         0.80         1.04           2         51         0.27         0.91         1.11         1.09           1         25         0.03         0.32         0.80         1.04           2         51         0.27         0.91         1.11         1.09           1         25         0.10         0.35         0.85         1.04	$\begin{array}{cccccccccccccccccccccccccccccccccccc$	in         mm         125         250         500         1000         2000         4000           1         25         0.07         0.24         0.63         0.87         1.00         1.02           2         51         0.24         0.68         1.10         1.13         1.10         1.07           1         25         0.08         0.27         0.69         0.95         1.05         1.02           2         51         0.19         0.88         1.15         1.14         1.10         1.07           1         25         0.06         0.29         0.75         0.99         1.04         1.02           2         51         0.24         1.00         1.11         1.08         1.06         1.05           2         51         0.24         1.00         1.11         1.08         1.06         1.05           2         51         0.24         1.00         1.11         1.08         1.06         1.05           2         51         0.24         0.03         0.32         0.80         1.04         1.05         1.05           2         51         0.27         0.91         1.11 <t< td=""></t<>

\*This information refers to material performance and manufacturing capabilities only. For a complete list of standard stocked items, contact your JM sales representative for a Product Purchase Guide.

#### **SPECIFICATION COMPLIANCE**

ASTM C612, Type 1A and 1B
<ul> <li>(813, 814, 815, 817)</li> </ul>
ASTM C533, Type III
<ul> <li>(812 plain material only)</li> </ul>
ASTM C1136
<ul> <li>Type I – AP Facing</li> </ul>
<ul> <li>Type II – AP and FSK Facing</li> </ul>
ASTM E84, FHC 25/50; UL 723;
NFPA 255
NFPA 90A and 90B
NRC 1.36; ASTM C795
MIL-DTL-24244
MIL-DTL-32585
MIL-I-22023
<ul> <li>Type I &amp; II, Class 4 = 812</li> </ul>
<ul> <li>Type I &amp; II, Class 6 = 814</li> </ul>
HH-I-558C, Form B, Type I, Class 7
<ul> <li>(812, 813, 814, 815)</li> </ul>
Canada: CGSB 51-GP-10M and
CAN/ULC S102-M88

#### **ACCESSORIES**

#### Microlite® White & Black PSK Seaming Tape

Duct Wrap Seaming Tape



The Microlite PSK Duct Wrap Seaming Tape is designed to provide a vapor-barrier seal on JM's PSK-faced Microlite duct insulations. The tape is 96 MM wide and is offered in white or black to match the two color offerings (white and black) of our PSK-faced microlite duct insulations.

#### **GENERAL INFORMATION**

	Standard UOM		Metric U		
	White	Black	White	Black	Test Method
Thickness (w/o Liner)	8.8 mils	7.8 mils	0.224 mm	0.198 mm	ASTM D-1000
Backing Thickness	7.0 mils	6.0 mils	0.178 mm	0.152 mm	ASTM D-1000
Adhesion to Steel	50 oz/in*	36 oz/in*	5.47 N/cm	3.94 N/cm	PSTC-101
Tensile Strength	24 lb/in	27 lb/in	42.03 N/cm	47.28 N/cm	ASTM D-3759
Elongation	4%	4%	4%	4%	ASTM D-3759
Operating Temperature	-20 to 260 °F	-20 to 260 °F	-29 to 126 °C	-29 to 126 °C	

#### SPECIFICATION **COMPLIANCE**

ASTM C1290 • Type I and Type II
ASTM C553 • Unfaced, Type I and Type II
ASTM C1139 • Type I and Type II
ASTM E84, FCH 25/50
NFPA 90A & 90B
Can/ULC S102-1188

## SuperSeal® Coating Products SuperSeal® HV and SuperSeal® Edge Treatment



SuperSeal<sup>®</sup> Coatings are air-dry derivatives of Permacote. SuperSeal HV is designed for spot or edge repair where extra fill or adhesion is required. SuperSeal Edge Treatment is intended for high-volume shop applications, and it can be applied with a brush or sprayed. It is ideal for repairing cuts or damage to the airstream surface.

#### **GENERAL INFORMATION**

SuperSeal Product	Shipping Unit	Approximate Coverage*	Shelf Life at 40-95°F (4-35°C)	Tack-Free Time (Approx.)
HV**	1 carton; 4 pails 1 gal. (3.8 l)	Usage-dependent	12 months	2 hours
Edge Treatment	1 pail; 5 gal. (18.9 l)	1700 sq. ft. (158 m²)	18 months	1 hour
	1 carton; 4 pails 1 gal. (3.8 l)	1350 sq. ft. (125 m²)	18 months	1 hour

\* Coverage estimates are based on minimum application weight to ensure product performance; actual application requirements may be higher, depending upon the surface and application method.

\*\* HV product applies grey and dries black.

#### **Duct Knife**



Duct Insulation Knives are designed to smoothly cut fiberglass insulation. The 6" blade slices cleanly through the fiberglass and facing without snagging the material. The wooden handle is easy to hold and curved to fit the hand.

#### **GENERAL INFORMATION**

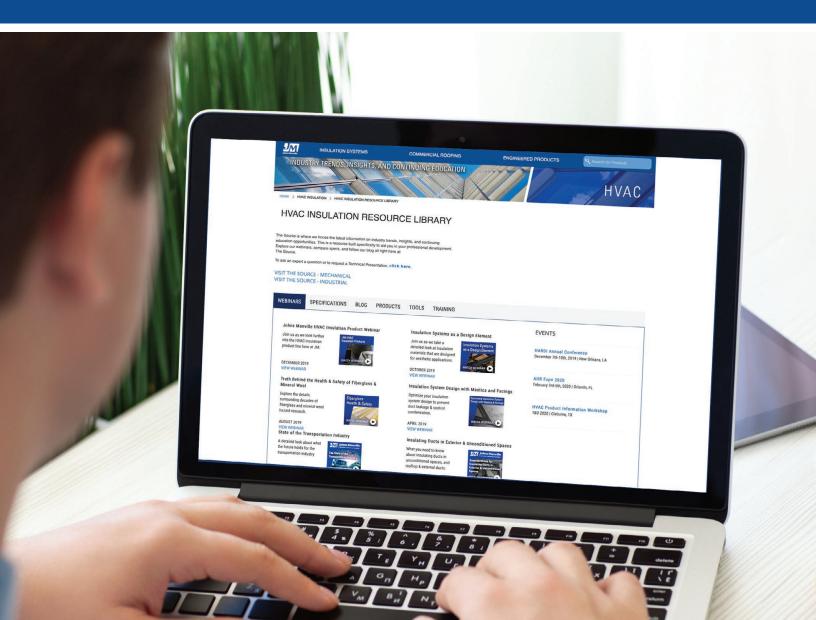
Duct knives are shipped in master cartons. Each master carton consists of 10 boxes of 10 knives each. The minimum order quantity is one master carton (100 knives total).



### **THE SOURCE**

The Source is the newest, innovative tool from Johns Manville to help you stay up to speed on the latest information in the industry. It is a resource we built specifically to aid you in your professional development, and it's where we house the latest content on industry trends, insights, and continuing education opportunities. Take some time and explore our webinars, compare our product specs, and follow our blog, all in one spot: The Source.

- **HVAC:** www.jm.com/hvac-source
- Mechanical: www.jm.com/mechanical-source





						EVENTS
		ermal Pe				Feb. 200, 2018 - 2,00em ET
	0-4 min	64 mm	84.84	Daide Specification	Cuta Sheet	Robinser - Johns Marylle Methanizal Products
<b>DUCT LINER PRODUCTS</b>						WEDNAM JOINTS MARVINE MECHANICAL PROJECTS
					Dem Sheet	
Spinesase hie			100	ind ga		
				16	Onto Steel	Feb. 22nd, 2018 - 2.00pm ET
LATERNAL DUCT INSULA						Webiner - Know the Code: Understanding Industria
Monitor 82 Tupe 75		2.33*	31	INVER.		Standards & Specifications
				16		
CLICT BRAND PREDECT						
			- 27			
		1.51	100	io.Cps	Own Sheet	
	Accesti	ical Perfe	rmance	INBCI		
	1"	1.5*	1	Own	Eats Sheet	
OUCT LINER PRODUCTS						
		0.85			Data Sheet	
		0.85	0.95			
		1.5				
COURSE INCOMEND	1.6.9					
Monitor 12 7 per 75		10		10		
	6.3	10	125		Dep Deet	
CEICT BRAND PRESSCI						

		_				
THE RUTUR	E OF SUSTAINABLE BUIL	NA 20MC	INTERVIEW WITH	DIANA RS.	ER, PH.D. JOHNS MANVILLE'S	EVENTS
BUILDING S	CIENCE & INNOVATION I	EADER				Feb. 200, 2818 - 2:00pm ET
Het Aug (1) ] JM Editors	017					Webinar - Johns Marville Mesharical Products
in sumainable presenters, Dr	building practices. In article	allor of this p	resonation, we task	a little time to	ep the into the trank and exclution of down with the of our co- get her thoughts on the shifting	Feb. 22nd, 2018 - 2:00pm ET Websar - Know the Code: Understanding Industria Standards & Specifications
read more						
WHAT YOU	NEED TO KNOW TO AC	HEVE LEED	CERTIFICATION	2017		
Med Aug 012 Kebey Benge	ora witz					
Are you plant application do	ing to complete a LEDD revie address based on typical rev	w Tris year, be ina 'Gradinas.	fan Greekuldt I s	t, be sure to su	brit for sevices on time. See below t	br -
	ew's hecessary Appeal well				These timelines also assume that appeal workers take about 15	
read more						

				Coant al	Colapse at	EVENTS
× DL	ICT BOARD					Feb. 200, 2018 - 2:00pm ET Webner - Johns Marville Mechanical Products
	too and the boat forgin	rgiose dust loserd with antimic as dust board (Service temp 1 found desgreef to module 1 loserd with a titleck gloss mate	(501%) outing (Senetar Lenia)	19791		Feb. 22md, 2018 - 2.00pm ET Webmar - Now the Code: Orderstanding Indu Standards & Specifications
× DL	ICT LINER					
-	vice temp: 2029) recovered (Colt): Fiberglass superior sound absorbing and	et iner with a glass met ainthe dust liner with a glass met ain perties (Service Seng: 2507)	stream surface coated	with antimostal	al costing	
	processed Pile Prevaries, introduction (Service ter- ping 558, Deubler weil, Foreign	one and duct work (Service to foreglass spiral duct line; with	a gass mit ersteen 977)		with an	

		÷ Coant al	∲ Curiases all	EIEII2
×	TOOLS			Feb. 200, 2018 - 2:00pm ET Webinar - Johns Marville Mechanical Products
	EnertBale"			
	The Breatflinder app gives positivitiant access to the latest technical information for Adignations can a sheets, EDES, initialized messaria, and mess. Shareflinder an available from the Aggine Agg Dow, the Google Plag. Dans, and as a clearing with aggined the same with a read access. There as compares			Feb. 22nd, 2018 - 2.00pm ET Webinar - Anow the Code: Distanting Industrie Standards & Specifications
	JH 30 Planth Test			
	"Minus partnered with NAMIA to bring you sustain 3E Paull calculation exhibiting the service one within your application information, and AMIA 3E Place with help you establish the AM product Resultance Polytomic your application requires.			
	Report a Individual presentation			
	Johns Manufile offens suationized generatiotions to help you stay up to date on the latest market trends and ordence your invasively of JM predicts.			

# <text><section-header> Name Name Name Name State State State State Mark State State State State Mark State State

#### **PROFESSIONAL DEVELOPMENT WEBINARS**

Johns Manville is committed to offering professional development webinars to help you stay up to date with the latest information in our evolving industry. Each webinar is offered with a Certificate of Completion that may be submitted for credit toward Professional Development Hours (PDH). Our webinars cover industry trends and product updates, as well as open question forums where our experts will field your questions live. You can watch our recorded webinars on demand, or sign up to attend our upcoming webinars live.

#### **ENGINEER SPECIFICATIONS PORTAL**

For quick access to the specification information engineers need, JM has aggregated all of our high-priority product specifications in a single web page. Compare JM Mechanical or HVAC Insulation product specifications side by side to ensure you have the product you need to meet your application requirements.

#### **THOUGHT LEADERSHIP BLOG**

We know it can be difficult to stay up to date on the latest news in the industry. That's why we've created the Johns Manville Blog – a single resource that pulls information from numerous sources across the industry, including original content from our very own technical experts. Sign up for HVAC email alerts | Sign up for Mechanical email alerts

#### **PRODUCTS AND SOLUTIONS**

You have instant access to all JM products and solutions on JM.com through The Source. This is to help you quickly locate the relevant information you need, including catalogs, data sheets, videos, installation instructions, and safety data sheets.

#### **TOOLS & SUPPORT**

JM provides a variety of tools & support including:

- JM SMARTBINDER™: The SmartBinder app gives you instant access to the latest technical information for JM products: data sheets, SDS's, installation manuals, and more. SmartBinder is available from the Apple App Store, the Google Play Store and on JM.com as a Desktop Application.
- JM 3E PLUS<sup>®</sup>: JM has partnered with NAIMA to bring you custom 3E Plus<sup>®</sup> calculation software. Now, you can enter your application information, and JM's 3E Plus will help you establish the JM product insulation thickness your application requires. Available for download on The Source.
- JM PVC SELECTOR TOOL: Choose the right PVC insulated pipe fitting covers for your project in our PVC Selector Guide.
- **TECHNICAL PRESENTATION REQUEST**: Johns Manville offers customized presentations to help you stay up to date on the latest market trends and enhance your knowledge of JM products. Request a Technical Presentation.
- DUCT BOARD DEMO REQUEST: Demos can include how to fabricate rectangular ducts from JM's Micro-Aire<sup>®</sup> Duct Board, installing Spiracoustic Plus<sup>®</sup> in spiral ducts, and more. Request an Onsite Demo.

#### **ONLINE TRAINING: JOHNS MANVILLE ACADEMY**

We strive to provide the best products and the information you need to use them. That's why we have created a free, online training series around our HVAC and Mechanical insulation solutions. Johns Manville Academy gives you access to interactive training modules that explain everything from the very basics of insulation systems to how to sell and install JM HVAC and Mechanical products. View the training.







717 17th St. Denver, CO 80202 800-654-3103 www.jm.com/hvac

HVAC-472 05/07/20 (replaces 05/13/19)

Technical specifications as shown in this literature are intended to be used as general guidelines only. Please refer to the Safety Data Sheet and product label prior to using these products. The physical and chemical properties of the products listed herein represent typical, average values obtained in accordance with accepted test methods and are subject to normal manufacturing variations. They are supplied as a technical service and are subject to change without notice. Any references to numerical flame spread or smoke developed ratings are not intended to reflect hazards presented by these or any other materials under actual fire conditions. Check with your customer service representative for current information.

All Johns Manville products are sold subject to Johns Manville's standard Terms and Conditions, which includes a Limited Warranty and Limitation of Remedy. For a copy of the Johns Manville standard Terms and Conditions or for information on other Johns Manville thermal insulation and systems, visit www.jm.com/terms-conditions or call (800) 654-3103.